### The Bellwether District Air Monitoring Monthly Data Report

March 2024 3144 Passyunk Avenue, Philadelphia, Pennsylvania

#### Prepared for

Philadelphia Energy Solutions Refining and Marketing LLC c/o Hilco Redevelopment Partners (HRP) 3144 West Passyunk Avenue Philadelphia, Pennsylvania 19145

#### Prepared by

Terraphase Engineering Inc. 252 W. Swamp Road, Suite 35 Doylestown, Pennsylvania 18901

April 2024

Project Number P069.002.002B



### Contents

Introd		
1111100	luction	. 1
1.1	Background	. 1
1.2	Purpose and Objective	. 1
Perim	eter Air Monitoring	. 1
2.1	Dust Monitoring Data	. 2
2.2	VOC Monitoring Data	. 2
2.3	Corrective Measures	. 2
2.4	Equipment Maintenance	. 2
	1.1 1.2 Perim 2.1 2.2 2.3	<ul> <li>Introduction</li> <li>Background</li> <li>Purpose and Objective</li> <li>Perimeter Air Monitoring</li> <li>Dust Monitoring Data</li> <li>VOC Monitoring Data</li> <li>Corrective Measures</li> <li>Equipment Maintenance</li> </ul>

#### Figures

- 1 Air Monitoring Locations
- 2 PM-10 24-Hour Averages
- 3 VOC 8-Hour Averages

# Acronyms and Abbreviations

PM	particulate matter
Terraphase	Terraphase Engineering Inc.
Site	3144 Passyunk Avenue, Philadelphia, Pennsylvania
VOC	volatile organic compound



# 1 Introduction

On behalf of Philadelphia Energy Solutions Refining and Marketing LLC (PESRM), Terraphase Engineering Inc. (Terraphase) has prepared this *Air Monitoring Monthly Data Report* detailing the monitoring of total volatile organic compounds (VOCs) and particulates (i.e., respirable dust) in support of the planned earthwork and construction at 3144 West Passyunk Avenue in Philadelphia, Pennsylvania (Site).

A perimeter air monitoring plan previously submitted by Terraphase established project action levels and prescribed protocols for corrective measures should VOC or dust levels approach action levels.

#### 1.1 Background

The Site was formerly operated as a petroleum refinery between 1860 and 2019. Soil and groundwater investigation and remediation activities have been ongoing at the Site for decades. Known soil contaminants at the Site include various VOCs, various semivolatile organic compounds, and lead.

#### 1.2 Purpose and Objective

This report provides monitoring results at the Site in March 2024 as well as any corrective measures that were required per the air monitoring plan.

# 2 Perimeter Air Monitoring

Six weather-proof monitoring stations were placed along the perimeter of the Industrial Phase I area, the approximately 447-acre central portion of the Site, as shown in Figure 1, for real-time air monitoring and data collection. The monitors are equipped with telemetry and data logging software, solar panels, and batteries. The monitors have been continuously collecting data beginning November 1, 2022, prior to earthwork activities.



#### 2.1 Dust Monitoring Data

Particulate Matter (PM) concentrations have been monitored at the six perimeter monitoring stations, measuring PM- $10^1$  continuously and reporting 15-minute, time-weighted averages. The PM-10 24-hour average data are depicted in Figure 2. Exceedances of the calculated site-specific 24-hour action level of 150 µg/m<sup>3</sup> occurred on March 18<sup>th</sup> and March 19<sup>th</sup> at Station 5.

### 2.2 VOC Monitoring Data

VOC<sup>2</sup> concentrations have been continuously monitored at the six perimeter monitoring stations, reporting 15-minute, time-weighted averages. The VOC 8-hour average data are depicted in Figure 3. As shown in the figure, there were no exceedances of the calculated site-specific 8-hour action level of 4.6 parts per million.

#### 2.3 Corrective Measures

Haul roads were wetted more frequently in response to dust alerts on March 18th and March 19<sup>th</sup> to prevent further exceedances during high winds and dry conditions in the work zone.

### 2.4 Equipment Maintenance

Terraphase reviews air monitoring data daily and equipment is programmed to alert failures via email and text messaging. Ongoing monthly maintenance visits to test battery power and assess site conditions in proximity of units are also conducted to minimize impact to continuous operation of the units. Periodic downtime windows are noted in sections 2.1 and 2.2 for each sensor, when applicable.

<sup>&</sup>lt;sup>2</sup> 10.6-electron volt lamp photoionization detector manufactured by IonScience.

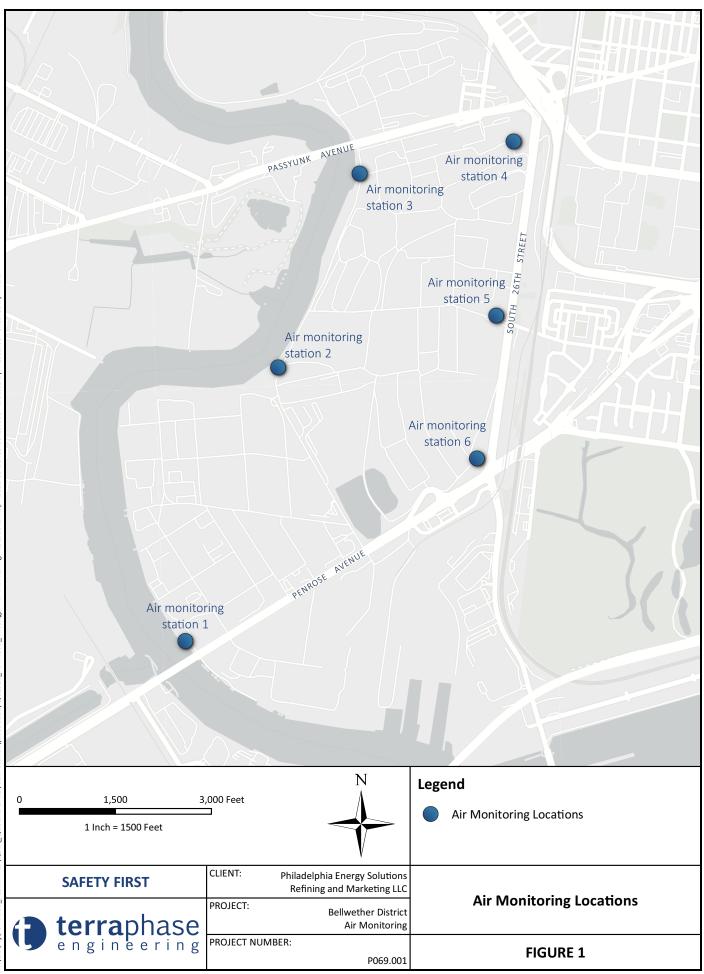


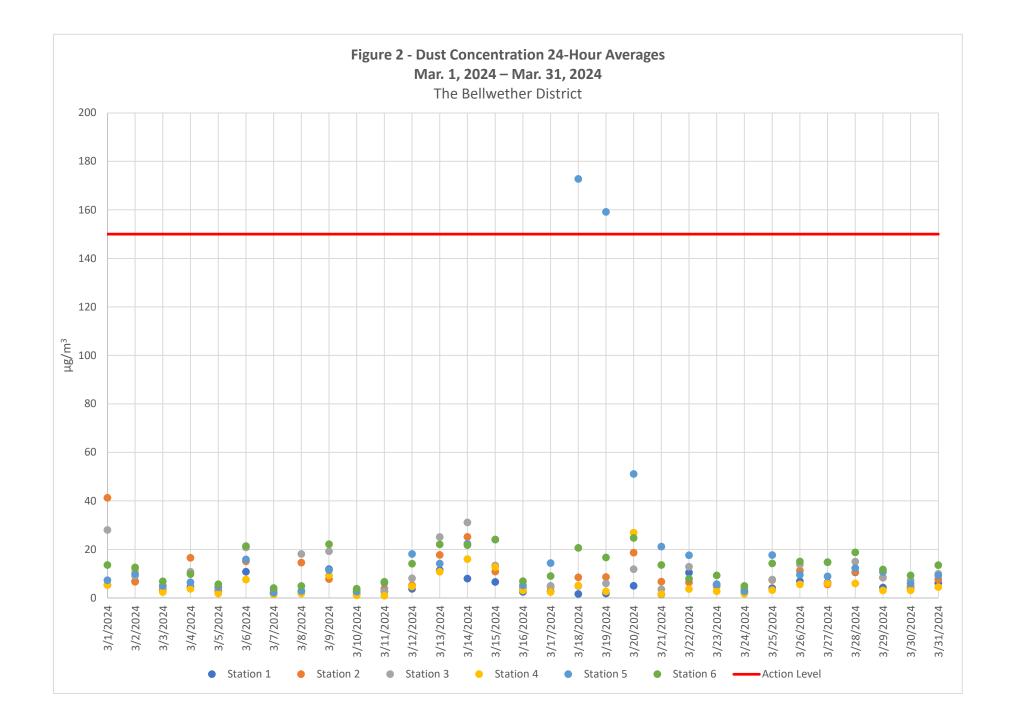
<sup>&</sup>lt;sup>1</sup> NextPM sensor manufactured by Tera Sensor.

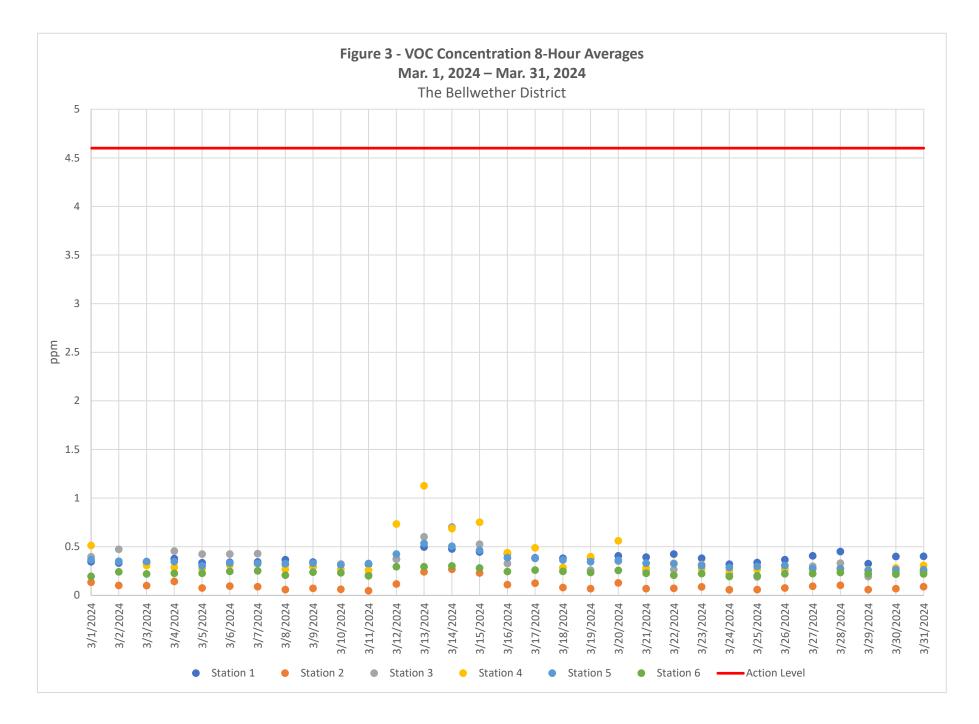
# Figures

- 1 Air Monitoring Locations
- 2 PM-10 24-Hour Averages
- 3 VOC 8-Hour Averages









For visualization purposes, the highest of the 3 TVOC 8-hour average periods per day is shown.